

About Afimilk

Founded in 1977 – Kibbutz Afikim (Israel)

1979: first electronic milk meter in the

world

1984: first pedometer for heat detection

1993 : first dairy farm managment system

2008 : first in-line milk analyzer

2019: first collar with heat and health

issue detection







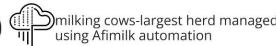
>10 million

cows managed by AfiFarm SW



working together in a single farm, rotaries managed by Afimilk system

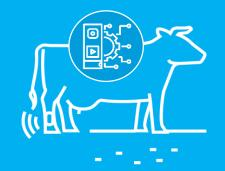
~110,000



~1.4 million




Aiding dairy farmers in:



Running a scalable business

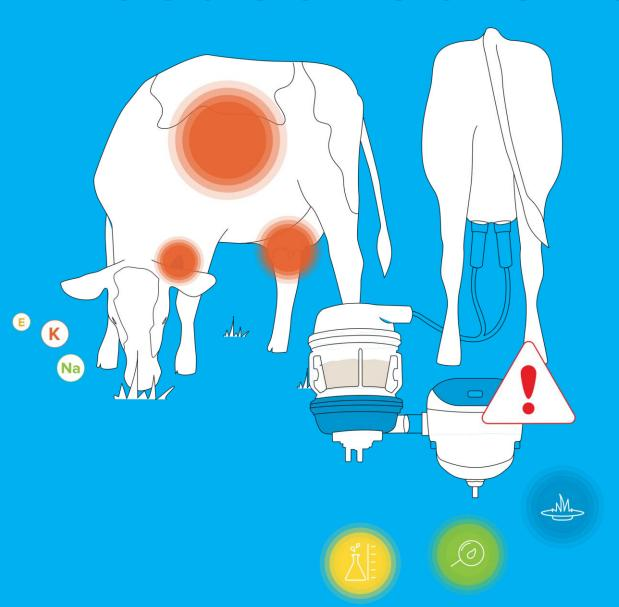


Turn milk into valuable data



Getting more & better milk per cow

Best sensors for accurate data

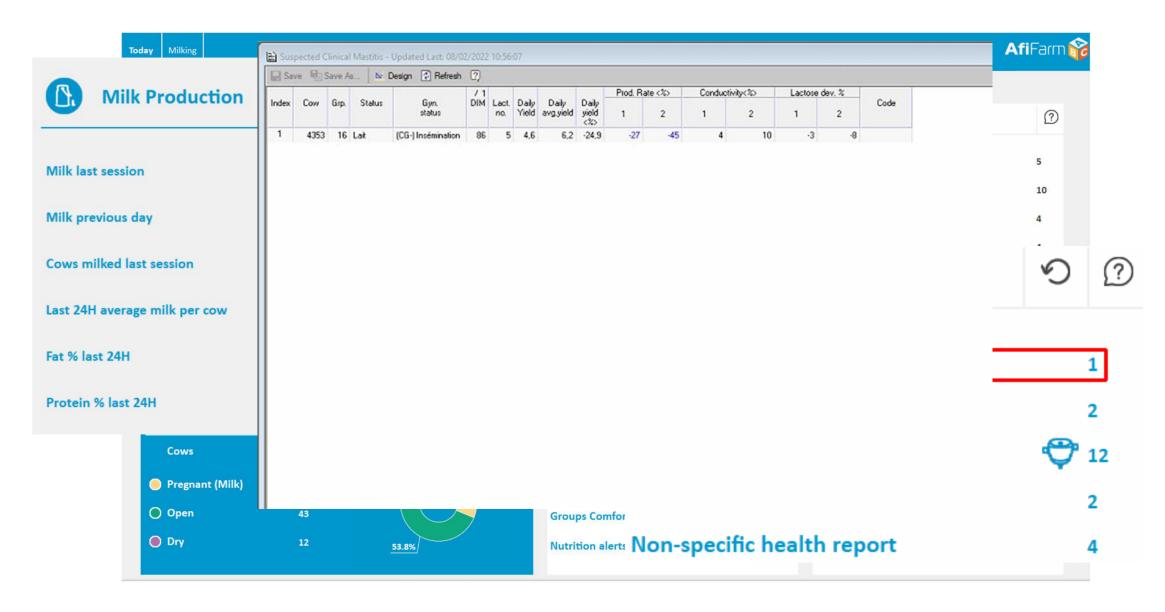


What we monitor:

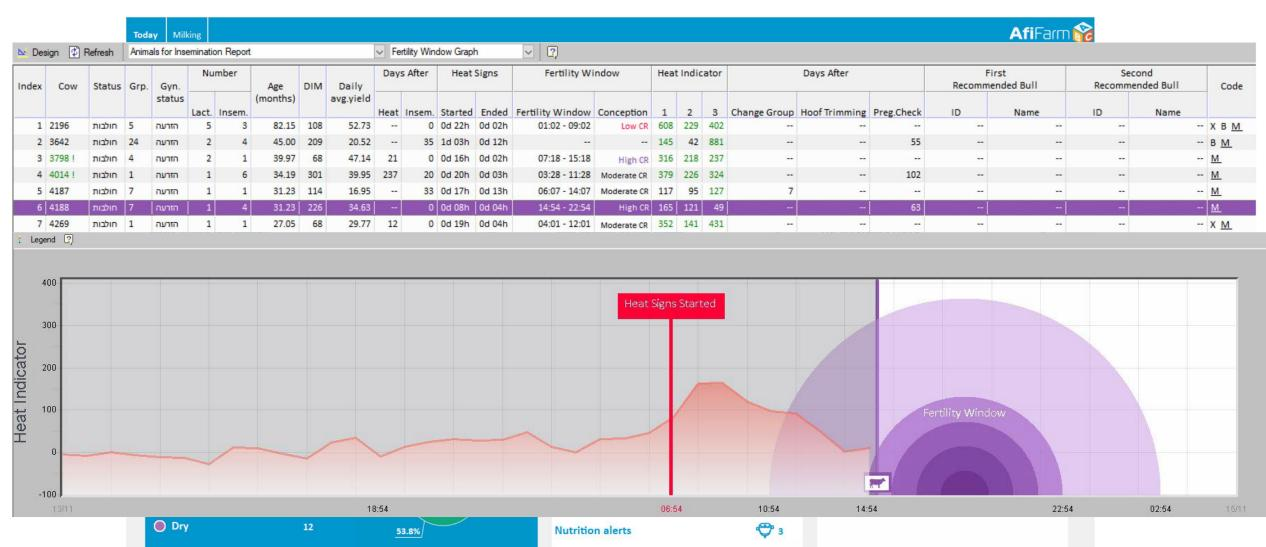
- Milk production
- Milk conductivity
- Fat
- Protein
- Lactose
- Activity
- Eating/Rumination
- •



All the main informations on the dashboard



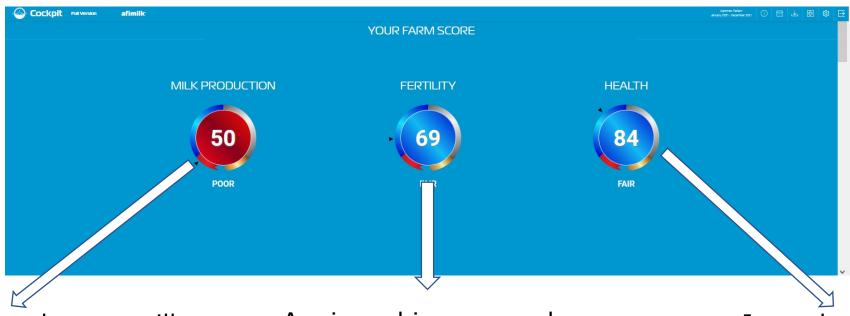
Know your cows in heat at a glance



We define goals together

BUT YOU ARE THE PILOT!





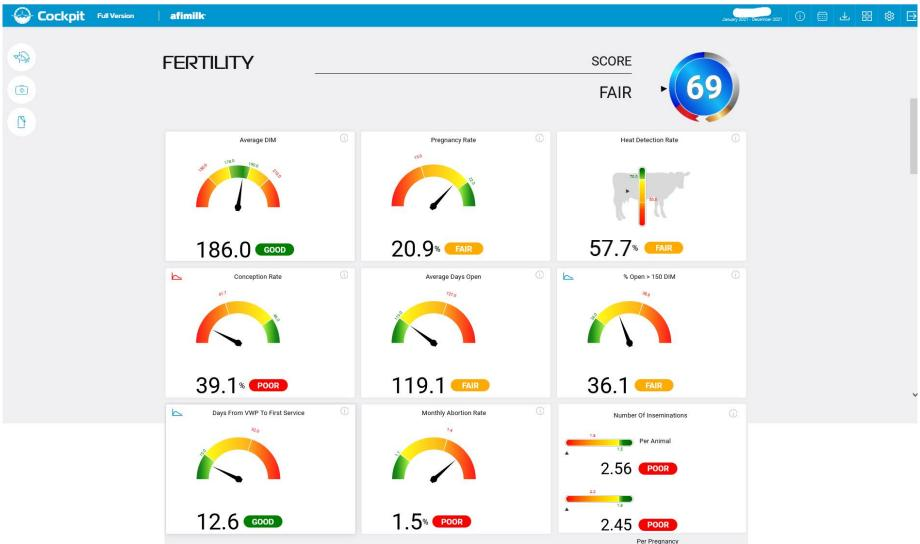
Follow up closely your milk production from season to season
'I'm decreasing in milk"

Am i reaching my goals with fertility ?

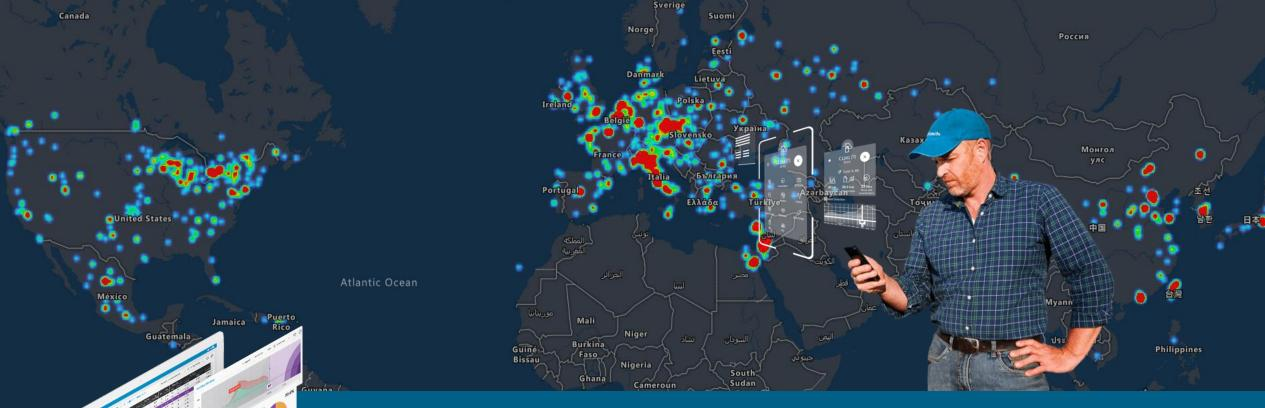
Is my herd healthy?

Intuitive specific dashboard





afimilk: WORLDWIDE 2,969,138 Animals 2,345 Farms Animals ✓ Farms ⊚ Q ♦ ♦ ♦

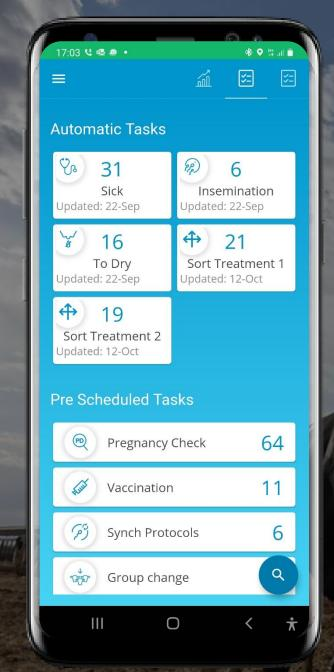


~2500 farms 3 millions cows online!





Atlantic Ocean

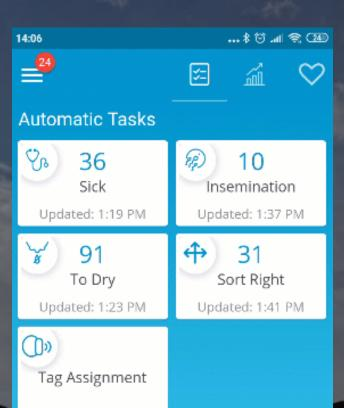



Afi2Go Prime

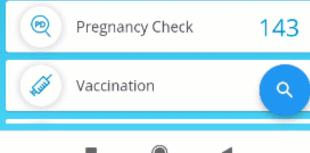
WELCOME TO THE PAPERLESS FARM













Worklists - automated



Tasks – by manager



Tasks Progress bar





Afi2Go Prime Your cow's information at your finger tip...





interactive widgets

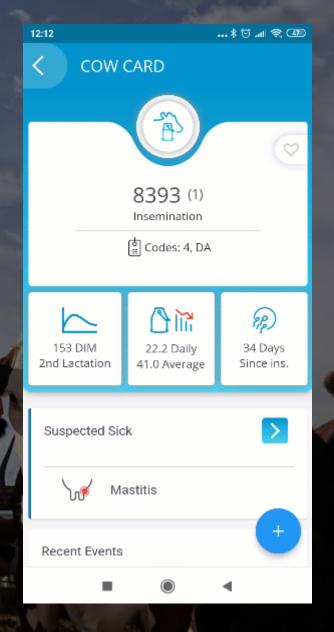


Action center



30 Days History







Management tool:



Worklists - automated



Tasks – by manager



Tasks Progress bar



Dashboard





Tag Assign



Health: 5 sec/cow



Inseminate: 5 sec/cow

Interactive:



Interactive Cow Card



Notifications







Sick Cows

Improved Visualization



- Non-specific health (individual cow view): hourly graph
- Especially useful for heifers and transition animals, with no milk data





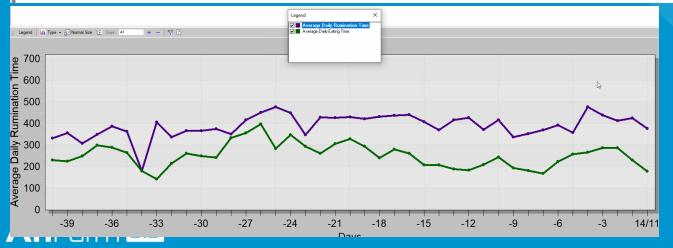


Group Digestion report

Eating and rumination are critical aspects of a dairy cow's life

Eating or rumination changes on a group level indicates a feed or feeding issue or environmental changes

□ Design Q View 1 1 Setup 2 1										
	1.2	∠1			Rumination <%> deviation per session			Eating <%> devi	ation per session	
Inde	Grp.	Status	Total animals	Rumination last 24 hours	1	2	Eating last 24 hours	1	2	Alert
-	1	Milk	464	06:50	-2	18	03:12	-12	-28	Low daily rumination or eating time
2	2	Milk	190	06:36	-3	4	03:30	-19	-2	Low daily rumination or eating time
3	3	Milk	61	06:17	-4	6	03:02	-18	-23	Low daily rumination or eating time
4	8	Milk	16							Not enough animals with AfiCollars







Heat Stress Detection.

Group trendsof heat/panting, alongside
with rumination and eating

Useful for monitoring and better planning of climate control







